

Success and Retention Rates of Online Students

2006/07 to 2010/11

Prepared by:
Office of Institutional Research and Planning
July 2011

City College

Figure 1. Overall City College Online Success Rates

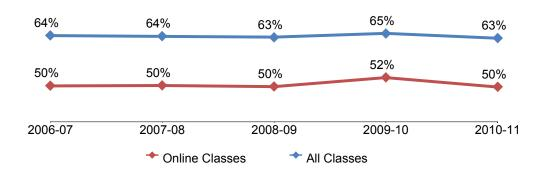


Figure 2. Overall City College Online Retention Rates

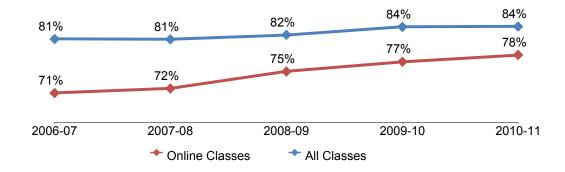


Figure 3. City College Online Success Rates by Gender

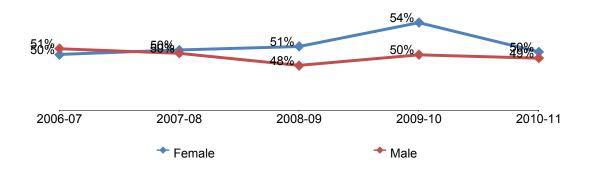


Figure 4. City College Online Retention Rates by Gender

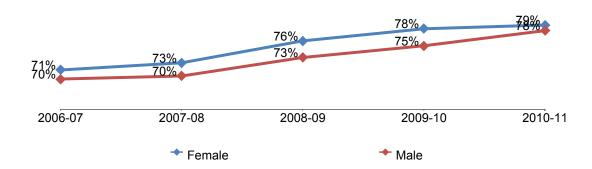


Figure 5. City College Online Success Rates by Ethnicity

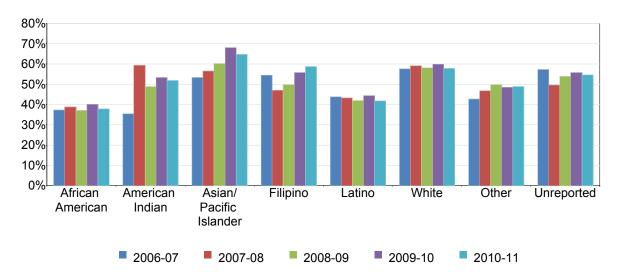
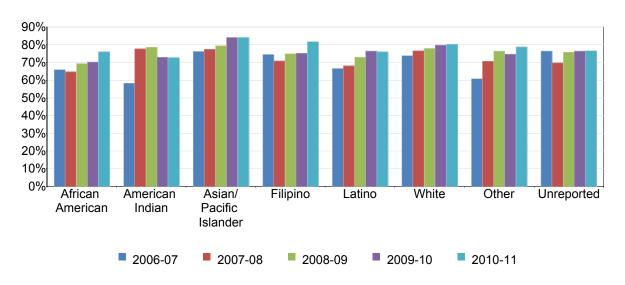


Figure 6. City College Online Retention Rates by Ethnicity



Success and Retention Rates of Online Students

Table 1. Overall City College Online Success Rates

	2006-07	2007-08	2008-09	2009-10	2010-11	% Change 2006-11	College Average 2006-11	All Colleges Average 2006-11
Average	50%	50%	50%	52%	50%	0%	50%	55%

Source: SDCCD Information System

Table 2. Overall City College Online Retention Rates

	2006-07	2007-08	2008-09	2009-10	2010-11	% Change 2006-11	College Average 2006-11	All Colleges Average 2006-11
Average	71%	72%	75%	77%	78%	7%	75%	77%

Source: SDCCD Information System

Table 3. City College Online Success Rates by Gender

	2006-07	2007-08	2008-09	2009-10	2010-11	% Change 2006-11	College Average 2006-11	All Colleges Average 2006-11
Female	50%	50%	51%	54%	50%	0%	51%	56%
Male	51%	50%	48%	50%	49%	-1%	49%	54%
Unreported	67%	0%	100%		0%	-67%		55%
Average	50%	50%	50%	52%	50%	0%	50%	55%

Source: SDCCD Information System

Table 4. City College Online Retention Rates by Gender

	2006-07	2007-08	2008-09	2009-10	2010-11	% Change 2006-11	College Average 2006-11	All Colleges Average 2006-11
Female	71%	73%	76%	78%	79%	7%	76%	78%
Male	70%	70%	73%	75%	78%	8%	74%	76%
Unreported	67%	50%	100%					74%
Average	71%	72%	75%	77%	78%	7%	75%	77%

Table 5. City College Online Success Rates by Ethnicity

	2006-07	2007-08	2008-09	2009-10	2010-11	% Change 2006-11	College Average 2006-11	All Colleges Average 2006-11
African American	37%	39%	37%	40%	38%	1%	38%	40%
American Indian	35%	59%	49%	53%	52%	16%	50%	51%
Asian/Pacific Islander	53%	57%	60%	68%	65%	11%	61%	63%
Filipino	54%	47%	50%	56%	59%	4%	53%	55%
Latino	44%	43%	42%	44%	42%	-2%	43%	48%
White	58%	59%	58%	60%	58%	0%	58%	60%
Other	43%	47%	50%	48%	49%	6%	48%	52%
Unreported	57%	50%	54%	56%	55%	-3%	54%	57%
Average	50%	50%	50%	52%	50%	0%	50%	55%

Table 6. City College Online Retention Rates by Ethnicity

	2006-07	2007-08	2008-09	2009-10	2010-11	% Change 2006-11	College Average 2006-11	All Colleges Average 2006-11
African American	66%	65%	69%	70%	76%	10%	70%	72%
American Indian	58%	78%	79%	73%	73%	14%	73%	75%
Asian/Pacific Islander	76%	77%	79%	84%	84%	8%	80%	81%
Filipino	75%	71%	75%	75%	82%	7%	76%	77%
Latino	67%	68%	73%	76%	76%	9%	73%	75%
White	74%	77%	78%	80%	80%	6%	78%	79%
Other	61%	71%	76%	75%	79%	18%	74%	77%
Unreported	76%	70%	76%	76%	77%	0%	75%	77%
Average	71%	72%	75%	77%	78%	7%	75%	77%

Mesa College

Figure 7. Overall Mesa College Online Success Rates

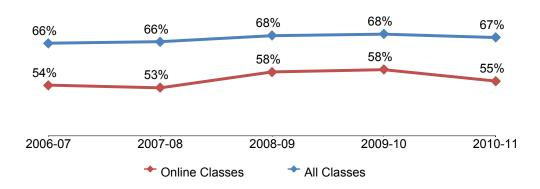


Figure 8. Overall Mesa College Online Retention Rates

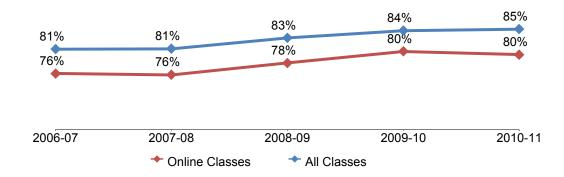


Figure 9. Mesa College Online Success Rates by Gender

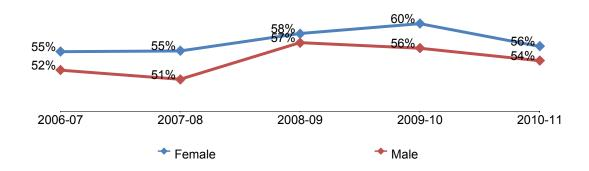


Figure 10. Mesa College Online Retention Rates by Gender

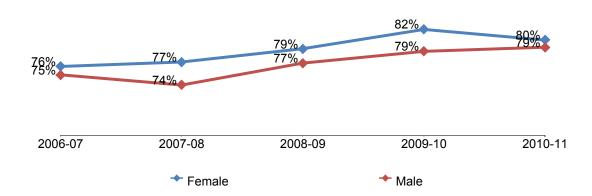


Figure 11. Mesa College Online Success Rates by Ethnicity

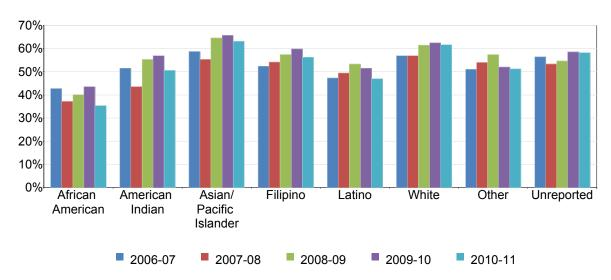
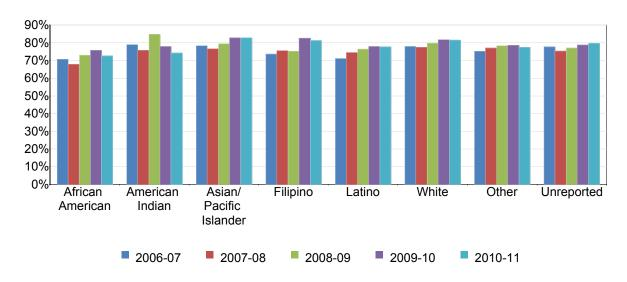


Figure 12. Mesa College Online Retention Rates by Ethnicity



Success and Retention Rates of Online Students

Table 7. Overall Mesa College Online Success Rates

		2006-07	2007-08	2008-09	2009-10	2010-11	% Change 2006-11	College Average 2006-11	All Colleges Average 2006-11
4	Average	54%	53%	58%	58%	55%	1%	56%	55%

Source: SDCCD Information System

Table 8. Overall Mesa College Online Retention Rates

	2006-07	2007-08	2008-09	2009-10	2010-11	% Change 2006-11	College Average 2006-11	All Colleges Average 2006-11
Average	76%	76%	78%	80%	80%	4%	78%	77%

Source: SDCCD Information System

Table 9. Mesa College Online Success Rates by Gender

	2006-07	2007-08	2008-09	2009-10	2010-11	% Change 2006-11	College Average 2006-11	All Colleges Average 2006-11
Female	55%	55%	58%	60%	56%	1%	57%	56%
Male	52%	51%	57%	56%	54%	2%	54%	54%
Unreported	86%	0%	0%	0%	0%	-86%	17%	55%
Average	54%	53%	58%	58%	55%	1%	56%	55%

Source: SDCCD Information System

Table 10. Mesa College Online Retention Rates by Gender

	2006-07	2007-08	2008-09	2009-10	2010-11	% Change 2006-11	College Average 2006-11	All Colleges Average 2006-11
Female	76%	77%	79%	82%	80%	4%	79%	78%
Male	75%	74%	77%	79%	79%	4%	77%	76%
Unreported	86%	50%	67%	100%				74%
Average	76%	76%	78%	80%	80%	4%	78%	77%

Table 11. Mesa College Online Success Rates by Ethnicity

	2006-07	2007-08	2008-09	2009-10	2010-11	% Change 2006-11	College Average 2006-11	All Colleges Average 2006-11
African American	43%	37%	40%	43%	35%	-7%	39%	40%
American Indian	52%	44%	55%	57%	51%	-1%	52%	51%
Asian/Pacific Islander	59%	55%	65%	66%	63%	4%	62%	63%
Filipino	52%	54%	57%	60%	56%	4%	56%	55%
Latino	47%	49%	53%	52%	47%	0%	50%	48%
White	57%	57%	61%	62%	62%	5%	60%	60%
Other	51%	54%	57%	52%	51%	0%	53%	52%
Unreported	56%	53%	55%	59%	58%	2%	56%	57%
Average	54%	53%	58%	58%	55%	1%	56%	55%

Table 12. Mesa College Online Retention Rates by Ethnicity

	2006-07	2007-08	2008-09	2009-10	2010-11	% Change 2006-11	College Average 2006-11	All Colleges Average 2006-11
African American	71%	68%	73%	76%	72%	2%	72%	72%
American Indian	79%	76%	85%	78%	74%	-5%	79%	75%
Asian/Pacific Islander	78%	77%	79%	83%	83%	4%	80%	81%
Filipino	74%	76%	75%	83%	81%	8%	78%	77%
Latino	71%	74%	76%	78%	78%	6%	76%	75%
White	78%	77%	80%	82%	82%	4%	80%	79%
Other	75%	77%	78%	78%	77%	2%	78%	77%
Unreported	78%	75%	77%	79%	80%	2%	78%	77%
Average	76%	76%	78%	80%	80%	4%	78%	77%

Miramar College

Figure 13. Overall Miramar College Online Success Rates

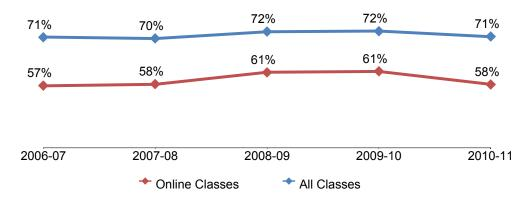


Figure 14. Overall Miramar College Online Retention Rates

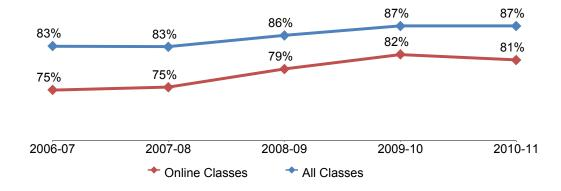


Figure 15. Miramar College Online Success Rates by Gender

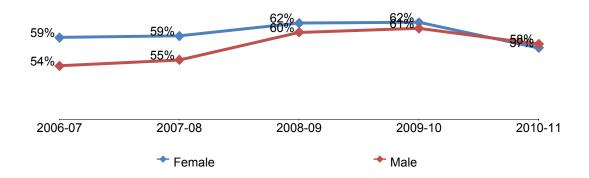


Figure 16. Miramar College Online Retention Rates by Gender

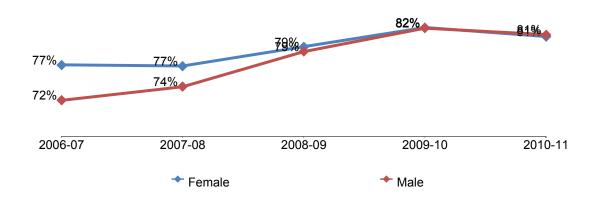


Figure 17. Miramar College Online Success Rates by Ethnicity

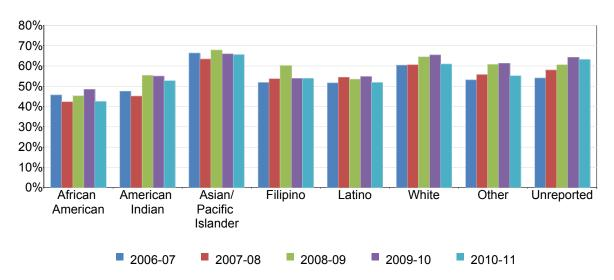


Figure 18. Miramar College Online Retention Rates by Ethnicity

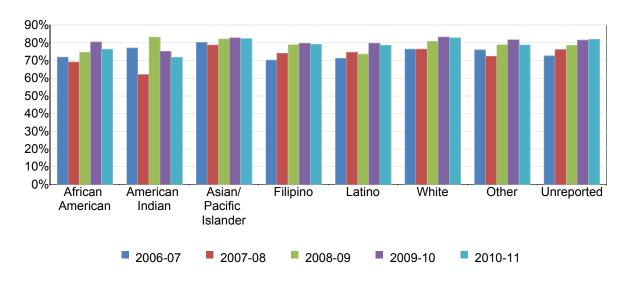


Table 13. Overall Miramar College Online Success Rates

	2006-07	2007-08	2008-09	2009-10	2010-11	% Change 2006-11	College Average 2006-11	All Colleges Average 2006-11
Average	57%	58%	61%	61%	58%	0%	59%	55%

Table 14. Overall Miramar College Online Retention Rates

	2006-07	2007-08	2008-09	2009-10	2010-11	% Change 2006-11	College Average 2006-11	All Colleges Average 2006-11
Average	75%	75%	79%	82%	81%	6%	79%	77%

Source: SDCCD Information System

Table 15. Miramar College Online Success Rates by Gender

	2006-07	2007-08	2008-09	2009-10	2010-11	% Change 2006-11	College Average 2006-11	All Colleges Average 2006-11
Female	59%	59%	62%	62%	57%	-2%	60%	56%
Male	54%	55%	60%	61%	58%	4%	58%	54%
Unreported	78%	50%	80%	0%	0%	-78%	42%	55%
Average	57%	58%	61%	61%	58%	0%	59%	55%

Source: SDCCD Information System

Table 16. Miramar College Online Retention Rates by Gender

	2006-07	2007-08	2008-09	2009-10	2010-11	% Change 2006-11	College Average 2006-11	All Colleges Average 2006-11
Female	77%	77%	79%	82%	81%	4%	79%	78%
Male	72%	74%	79%	82%	81%	9%	78%	76%
Unreported	89%	50%	100%	33%	0%	-89%	73%	74%
Average	75%	75%	79%	82%	81%	6%	79%	77%

Table 17. Miramar College Online Success Rates by Ethnicity

	2006-07	2007-08	2008-09	2009-10	2010-11	% Change 2006-11	College Average 2006-11	All Colleges Average 2006-11
African American	46%	42%	45%	49%	42%	-3%	45%	40%
American Indian	48%	45%	55%	55%	53%	5%	51%	51%
Asian/Pacific Islander	66%	63%	68%	66%	66%	-1%	66%	63%
Filipino	52%	54%	60%	54%	54%	2%	55%	55%
Latino	52%	54%	53%	55%	52%	0%	53%	48%
White	60%	61%	64%	65%	61%	1%	62%	60%
Other	53%	56%	61%	61%	55%	2%	57%	52%
Unreported	54%	58%	61%	64%	63%	9%	60%	57%
Average	57%	58%	61%	61%	58%	0%	59%	55%

Table 18. Miramar College Online Retention Rates by Ethnicity

	2006-07	2007-08	2008-09	2009-10	2010-11	% Change 2006-11	College Average 2006-11	All Colleges Average 2006-11
African American	72%	69%	75%	80%	76%	4%	75%	72%
American Indian	77%	62%	83%	75%	72%	-5%	74%	75%
Asian/Pacific Islander	80%	79%	82%	83%	82%	2%	81%	81%
Filipino	70%	74%	79%	79%	79%	9%	76%	77%
Latino	71%	75%	74%	80%	78%	7%	76%	75%
White	76%	76%	81%	83%	83%	6%	80%	79%
Other	76%	72%	79%	82%	79%	3%	78%	77%
Unreported	73%	76%	79%	81%	82%	9%	78%	77%
Average	75%	75%	79%	82%	81%	6%	79%	77%

All Colleges

Figure 19. Overall All Colleges Online Success Rates

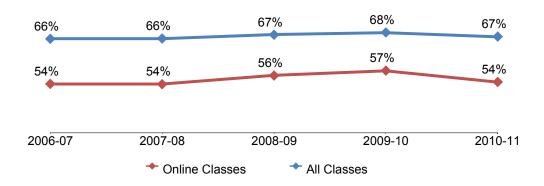


Figure 20. Overall All Colleges Online Retention Rates

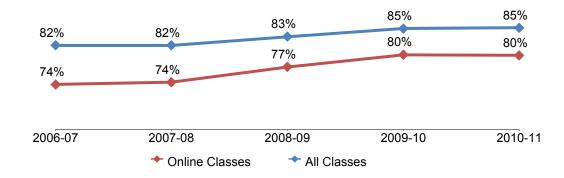


Figure 21. All Colleges Online Success Rates by Gender

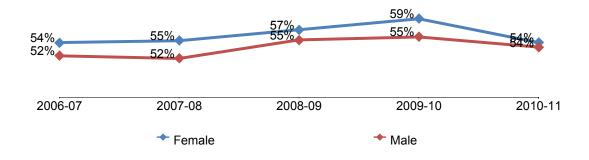


Figure 22. All Colleges Online Retention Rates by Gender

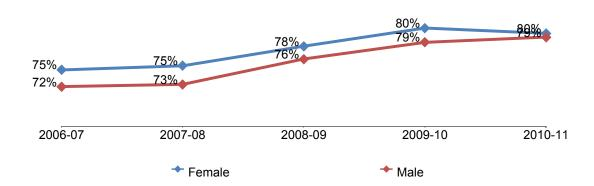


Figure 23. All Colleges Online Success Rates by Ethnicity

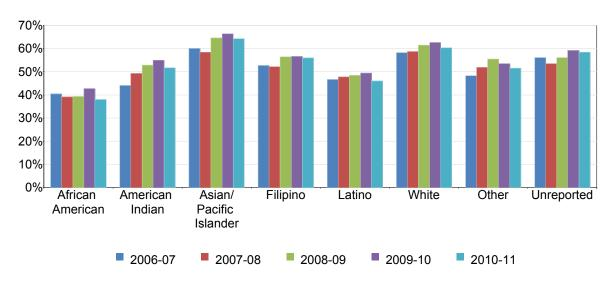


Figure 24. All Colleges Online Retention Rates by Ethnicity

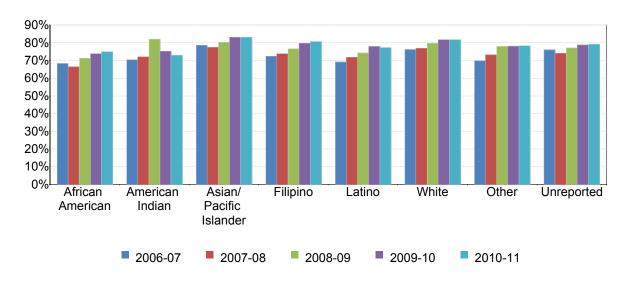


Table 19. Overall All Colleges Online Success Rates

	2006-07	2007-08	2008-09	2009-10	2010-11	% Change 2006-11	All Colleges Average 2006-11
Average	54%	54%	56%	57%	54%	1%	55%

Table 20. Overall All Colleges Online Retention Rates

	2006-07	2007-08	2008-09	2009-10	2010-11	% Change 2006-11	All Colleges Average 2006-11
Average	74%	74%	77%	80%	80%	6%	77%

Source: SDCCD Information System

Table 21. All Colleges Online Success Rates by Gender

	2006-07	2007-08	2008-09	2009-10	2010-11	% Change 2006-11	All Colleges Average 2006-11
Female	54%	55%	57%	59%	54%	0%	56%
Male	52%	52%	55%	55%	54%	1%	54%
Unreported	79%	25%	60%	0%	0%	-79%	55%
Average	54%	54%	56%	57%	54%	1%	55%

Source: SDCCD Information System

Table 22. All Colleges Online Retention Rates by Gender

	2006-07	2007-08	2008-09	2009-10	2010-11	% Change 2006-11	All Colleges Average 2006-11
Female	75%	75%	78%	80%	80%	5%	78%
Male	72%	73%	76%	79%	79%	7%	76%
Unreported	84%	50%	90%	50%	0%	-84%	74%
Average	74%	74%	77%	80%	80%	6%	77%

Table 23. All Colleges Online Success Rates by Ethnicity

	2006-07	2007-08	2008-09	2009-10	2010-11	% Change 2006-11	All Colleges Average 2006-11
African American	40%	39%	39%	43%	38%	-2%	40%
American Indian	44%	49%	53%	55%	52%	8%	51%
Asian/Pacific Islander	60%	58%	65%	66%	64%	4%	63%
Filipino	53%	52%	56%	57%	56%	3%	55%
Latino	47%	48%	48%	49%	46%	-1%	48%
White	58%	59%	61%	63%	60%	2%	60%
Other	48%	52%	56%	53%	52%	3%	52%
Unreported	56%	54%	56%	59%	58%	2%	57%
Average	54%	54%	56%	57%	54%	1%	55%

Table 24. All Colleges Online Retention Rates by Ethnicity

	2006-07	2007-08	2008-09	2009-10	2010-11	% Change 2006-11	All Colleges Average 2006-11
African American	68%	66%	71%	74%	75%	7%	72%
American Indian	70%	72%	82%	75%	73%	3%	75%
Asian/Pacific Islander	78%	78%	80%	83%	83%	5%	81%
Filipino	72%	74%	77%	80%	81%	8%	77%
Latino	69%	72%	74%	78%	77%	8%	75%
White	76%	77%	80%	82%	82%	5%	79%
Other	70%	73%	78%	78%	78%	9%	77%
Unreported	76%	74%	77%	79%	79%	3%	77%
Average	74%	74%	77%	80%	80%	6%	77%